Supplementary Material

Feasibility of accelerometry in a self-directed upper limb activity program of a subacute setting with stroke survivors

Tamara Tse^{A,B,*}, Yvonne Y. K. Mak-Yuen^{A,B,C}, Wesley Young^D and Susan Darzins^D

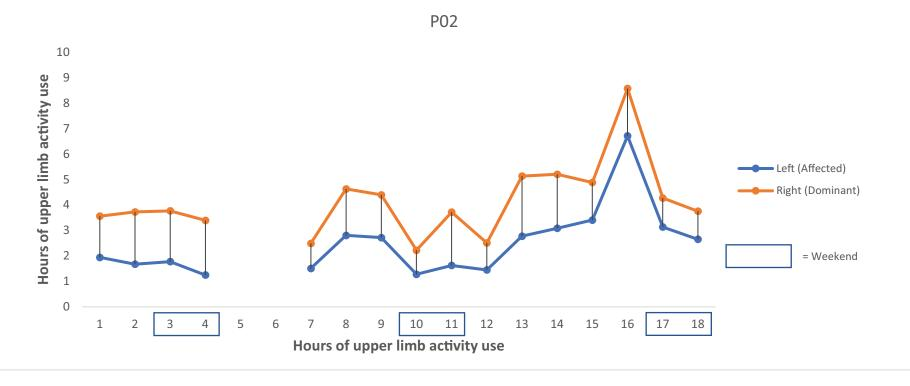
^AOccupational Therapy, School of Allied Health, Human Services and Sport, La Trobe University, Bundoora, Vic 3083, Australia

^BOccupational Therapy, St Vincent's Hospital Melbourne Pty Ltd, Fitzroy, Vic 3065, Australia

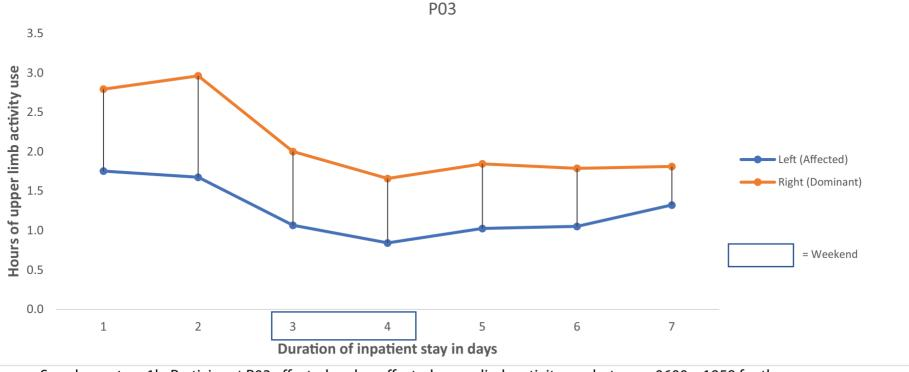
^CNeurorehabilitation and Recovery, The Florey – Austin Campus, Heidelberg, Vic 3084, Australia

^DOccupational Therapy, School of Allied Health, Faculty of Health Sciences, Australia Catholic University, Fitzroy, Vic 3065, Australia

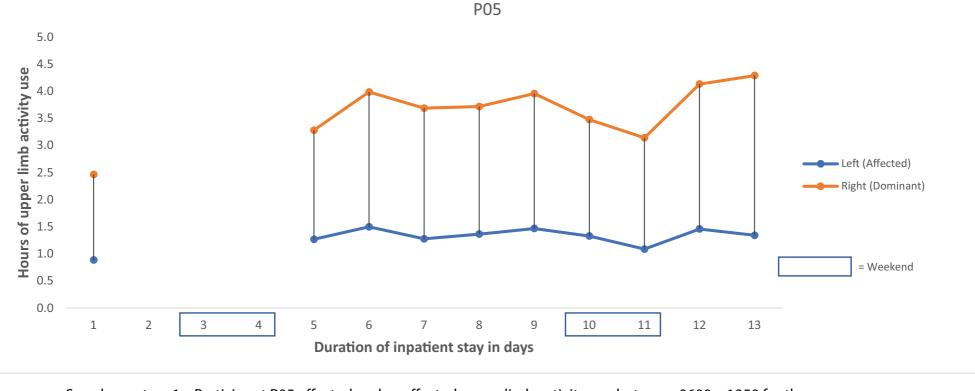
*Correspondence to: Email: T.Tse@latrobe.edu.au



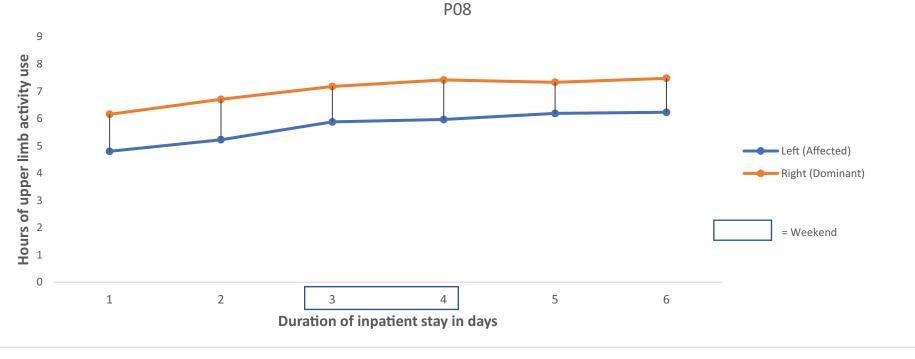
Supplementary 1a. Participant P02 affected and unaffected upper limb activity use between 0600 – 1959 for the duration of their subacute admission



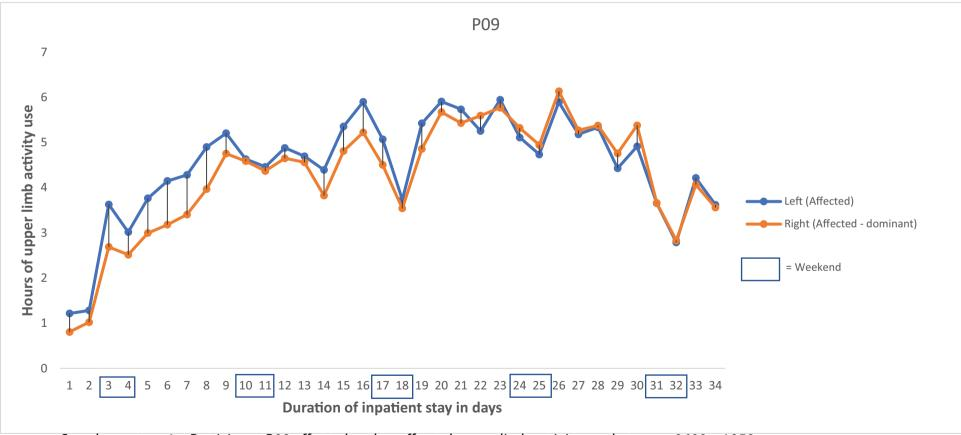
Supplementary 1b. Participant P03 affected and unaffected upper limb activity use between 0600 – 1959 for the duration of their subacute admiss



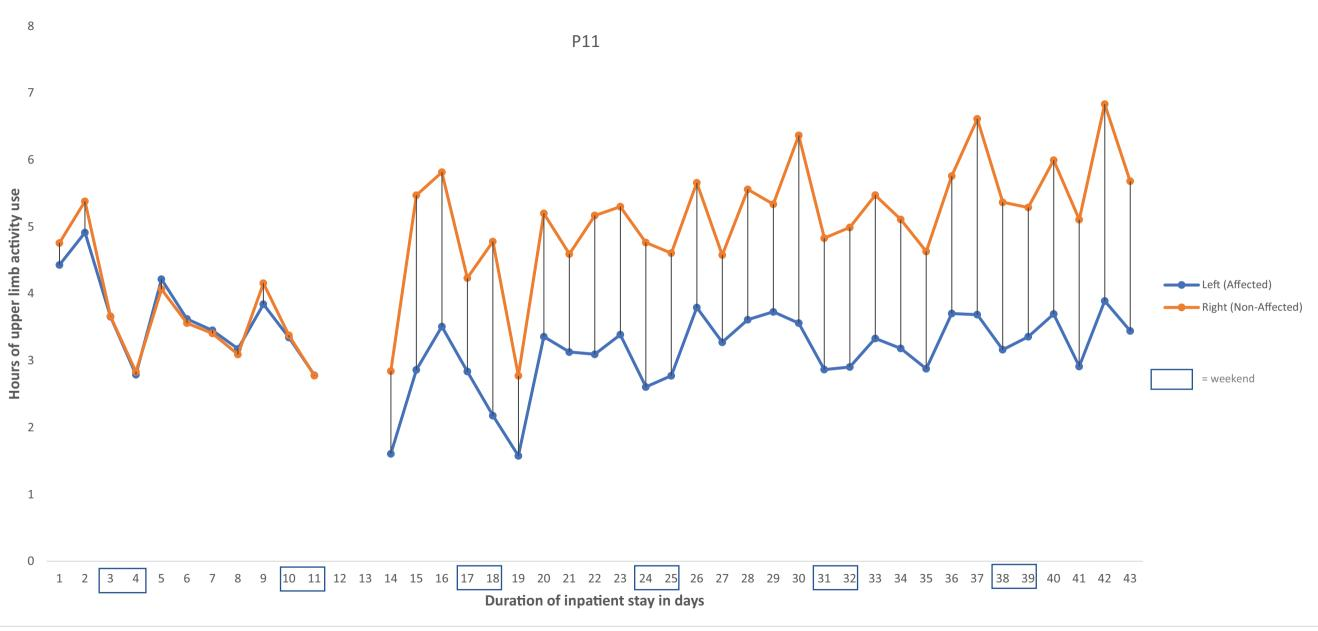
Supplementary 1c. Participant P05 affected and unaffected upper limb activity use between 0600 – 1959 for the duration of their subacute admission



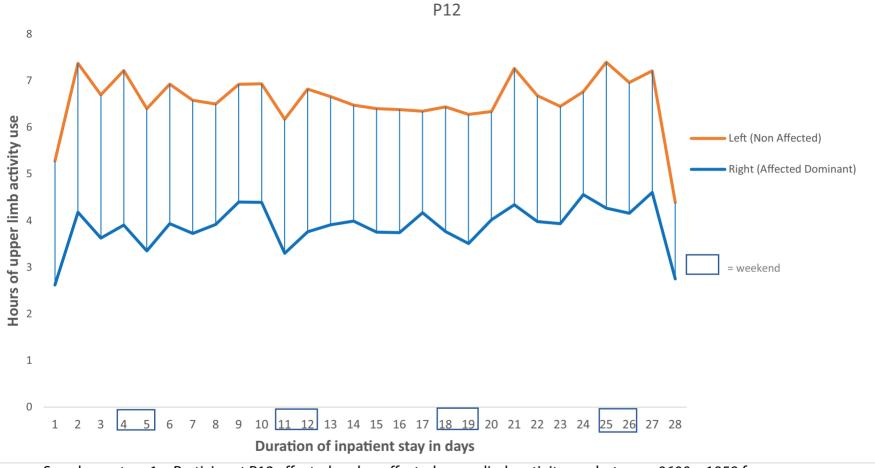
Supplementary 1d. Participant P08 affected and unaffected upper limb activity use between 0600 – 1959 for the duration of their subacute admission



Supplementary 1e. Participant P09 affected and unaffected upper limb activity use between 0600 – 1959 for the duration of their subacute admission



Supplementary 1f. Participant P11 affected and unaffected upper limb activity use between 0600 – 1959 for the duration of their subacute admission



Supplementary 1g. Participant P12 affected and unaffected upper limb activity use between 0600 – 1959 for the duration of their subacute admission