10.1071/SR20311

Soil Research

Supplementary Material

Effects of biological agents on soil microbiology, enzyme activity and fruit quality of kiwifruit with root rot

Yongli Ku^A, Guoyi Xu^B, Shaoxin Su^C, and Cuiling Cao^{D,*}

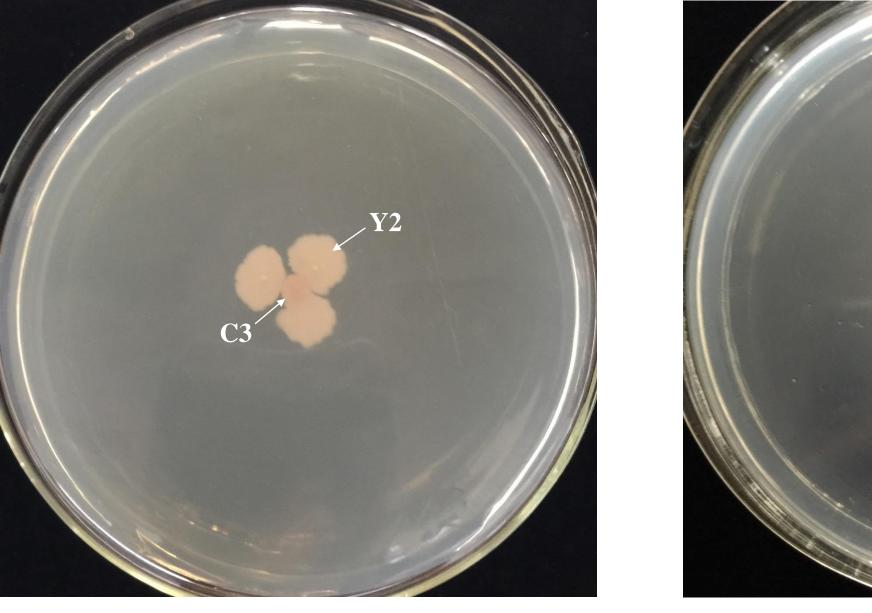
^ACollege of Forestry, Northwest A&F University, Yangling 712100, People's Republic of China.

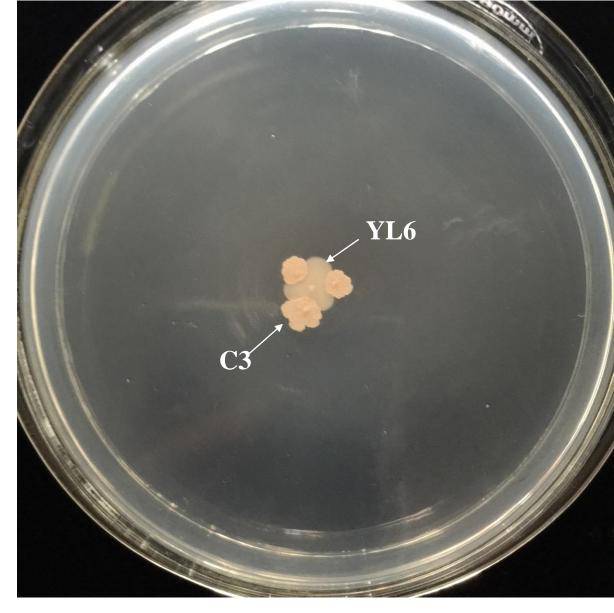
^BZhengzhou Fruit Research Institute, Chinese Academy of Agricultural Sciences, Zhengzhou 450000, People's Republic of China.

^cCollege of Foreign Language, Shangqiu University, Shangqiu 476000, People's Republic of China.

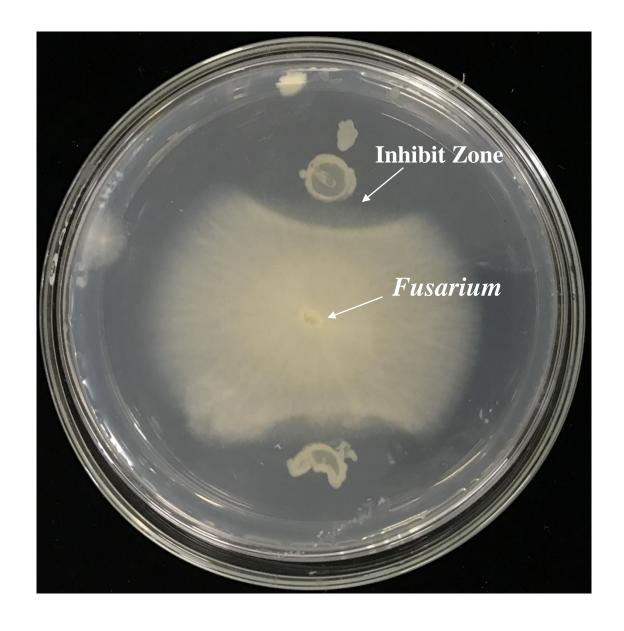
^DCollege of Life Sciences, Northwest A&F University, Yangling 712100, People's Republic of China.

*Correspondence to: Cuiling Cao College of Life Sciences, Northwest A&F University, Yangling 712100, People's Republic of China Email: cuilingcao@163.com





Supplementary Fig S1. C3 Antagonism Test with Y2 and YL6



Supplementary Fig S2. C3 Antagonism Test with Fusarium

Supplementary Table S1. Soil Initial Enzyme Activity

	Sucrase	Phosphatase	Polyphenol Oxidase	Urease	Protease	
	mg/g/d	mg/g/h	mg/g/h	mg/g/d	mg/g/d	
HP	10.142±0.526	31.352±0.199	0.129±0.005	0.345±0.015	12.931±0.220	
RP	6.862±0.829	26.579±2.273	0.119 ± 0.007	0.290 ± 0.025	8.765±0.129	

Note: HP meant Healthy kiwifruit trees; RP meant kiwifruit trees. They all were collected at the day when we deployed the experiment on Nov.11 2016.

Supplementary Table S2. Soil Available Nutrients Content before Experiment

	Total P	Availab le P	Total nitroge n	Nitrate nitrogen	Ammoni um nitrogen	Total K	Availab le K	Organic Matter	рН
	mg/kg	g/kg	g/kg	mg/kg	mg/kg	g/kg	g/kg	g/kg	
Н	4.180±	0.103±	0.545±	13.346±	11.706±	6.66±0	0.168±	23.82±	8.41±0.
P	0.67	0.01	0.04	0.19	0.38	.01	0.00	1.76	10
R	$3.677\pm$	$0.110\pm$	$0.512\pm$	$15.012 \pm$	$15.857 \pm$	7.90 ± 0	$0.246\pm$	$37.54 \pm$	7.41±0.
P	1.38	0.00	0.16	0.36	0.84	.58	0.01	2.51	11

Note: P meant phosphorus; K meant potassium